



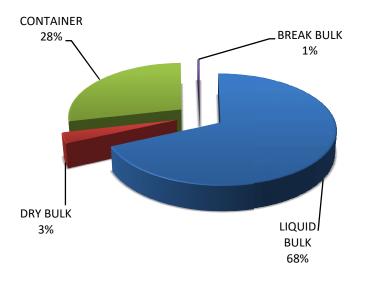
कोचिन पत्तन प्राधिकरण Cochin Port Authority



Press Release

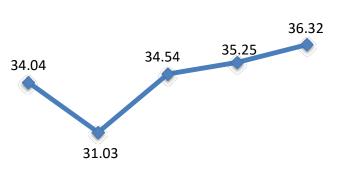
PERFORMANCE HIGHLIGHTS FOR THE YEAR 2023-24

Cochin Port continues to remain on the growth trajectory. During the just concluded financial year 2023-23, the Port registered a record cargo traffic of **36.32 million metric tonnes** (36315466 MT), which is the highest cargo traffic recorded at the Port and a modest growth of 3.01% over the previous financial year.



Cargo Composition (%)

Cargo Traffic (in Million MT)



2019-20 2020-21 2021-22 2022-23 2023-24

The cargo profile of the Port continued to remain dominated by liquid bulk cargo and containers the a share of 68% and 28% respectively of the total cargo handled at the port. Dry bulk (3%) and break bulk cargo (1%) constituted the remaining cargo traffic.

The growth in the traffic was led by an impressive growth of 8.57% in liquid bulk cargo (24.83 million MT), primarily driven by crude, petroleum products and LNG. A record of 17.20 million MT Crude and 5.86 million MT Petroleum Products were handled at the Port. The Port also handled 1.13 million MT of LNG during the FY, which is 18.58 % higher than the previous FY. Cochin Port has also started handling LPG at the Multi User Liquid Terminal (MULT) which was inaugurated by the Hon'ble Prime Minister on 17.01.2024. The current FY

also saw the Port widening its cargo profile with the handling of 1,33,534 MTs of LPG. The Port also handled 3,44,001 MTs Tons of bunkers during the fiscal. Thus Cochin Port has etched its place as an reliable and prominent energy port offering round the year uninterrupted services to all liquid bulk tankers carrying cruder, POL, LPG and LNG and bunker services to the maritime trade.

www.cochinport.gov.in	X cochin_port	🚽 🞯 🔞 💽 portofcochin	in company/portofcochin
-----------------------	---------------	----------------------	-------------------------

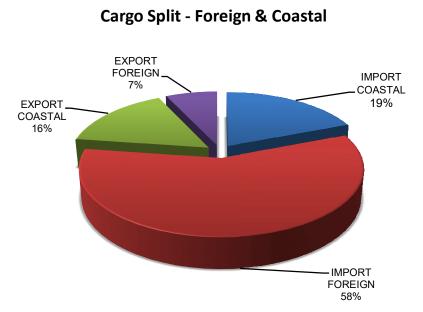






कोचिन पत्तन प्राधिकरण Cochin Port Authority

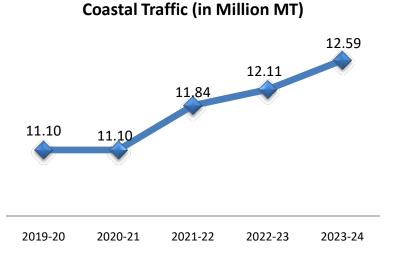
The port handled 1.17 million MT of dry bulk cargo which included cement, fertilizer and salt whereas, alumina, steel coils and defence cargo were the major break bulk commodities in the 1,39,255 MT of break bulk cargo handled at the port. During the current FY, the Port handled 15,816 MT of wooden logs which is a new cargo.



Of the total traffic of 36.32 million MT at the Port, 35 % (12.59million MT) was coastal trade and the remaining (65%) was foreign trade.

Apart from the containerised import exports, the principal import commodities are crude oil, LNG, LPG, fertilizer raw material, cement, salt, etc. The principal exports include diesel, Motor Spirit and bunker fuels.

In line with the policy of the Government of India, Cochin Port has contributed towards promoting movement of coastal cargo. This is reflected in the steady growth in coastal cargo over the past years. The major commodities that contributed this growth include cement, petroleum products, salt and containers. This includes coastal trade between ports in west coast such as Kandla, Mul Dwarka and Mangalore and on the east coast with Haldia and Vizag.







कोचिन पत्तन प्राधिकरण Cochin Port Authority

TEU's

618.047

689,697

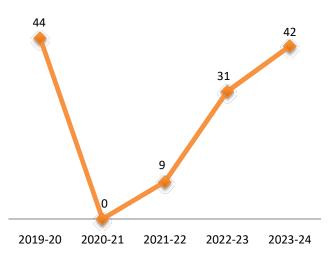


Container Traffic

The container traffic registered an all time high record. 7,54,237 twenty feet equivalents (TEUs) were handled during the fiscal which is a record handling surpassing the previous best of 7,35,577 TEUs handled in 2021-22. In the previous year ICTT had handled 6,95,230 TEUs.

Out of 7,54,237 TEUs, 3,83,232 were exim boxes (51%) and 3,71,005 TEUs coastal traffic (49%). The transhipment volumes stood at 1,05,405 TEUs. ICTT also handled 75,370 TEUs in March 2024 which is highest monthly volume, surpassing the previous highest of 75,141 TEUs handled in February 2024.

Cruise Traffic



Annual Cruise calls (nos.)

800,000 700,000 600,000 500,000 400,000 300,000 200,000 100,000 0 2019-20 2020-21 2021-22 2022-23 2023-24

735,577

695 230

754,237

Container Traffic (in TEUs)

The port hosted a total of 52,915 guests on board 43 cruise ships which include 25 foreign cruises with 20,843 guests and 17 domestic cruises with 32,072 guests. As against an average of 1174 pax/call during 2022-23, the average pax/call during 2023-24 increased to 1260 pax/call. The fact that there is a 7.3 % increase in the average passenger in the domestic cruise calls is indicative of the growing interest among the masses towards cruise tourism. It is pertinent to note that there were eight maiden cruise calls (Celebrity Edge, Celebrity Millennium, Bolette, Riviera, Le Jacques Cartier, Silver Moon, Viking Sky and Seven Seas Mariner) during the current fiscal.

(03.04.2024) www.cochinport.gov.in